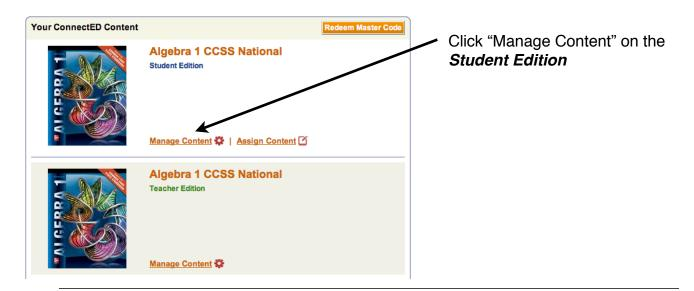


# **Creating Student Accounts**

### Locate your redemption code:





Click the "Printer" it will download a <u>student login letter</u> with your <u>redemption code</u>.

#### Dear Student,

Please find below the Redemption Code used to access your McGraw-Hill online content within ConnectED. If you do not already have a ConnectED username and password, the Redemption Code will allow you to register. If you have already registered in ConnectED, you may use the Redemption Code to redeem additional online content.

Redemption Code 1BBR-Q95T-TBQQ
Book Title Algebra 1 CCSS National
Teacher Name JUSTIN NEWELL

Sample Letter - Print off copies for your students.




- Enter your username and password into the appropriate fields to log into ConnectED
- 3. Click the "Add" button to add content to your ConnectED book bag.
- Enter the Redemption Code of the online content you wish to redeem and follow the on screen instructions to complete the process.

#### If you are a new Student follow these steps:

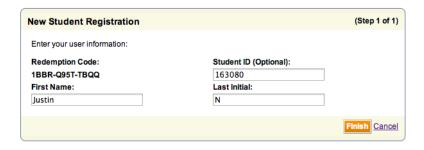
- 1. Go to www.connected.mcgraw-hill.com
- 2. Select "Create a new account" button.
- 3. Enter the Redemption Code shown above and click Register.
- 4. Enter your First Name and Last Initial then click Finish.
- 5. Write down your Username and Password.

Please have all students create a new account.

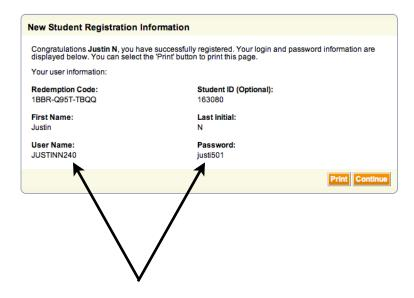
## **New Account Login:**







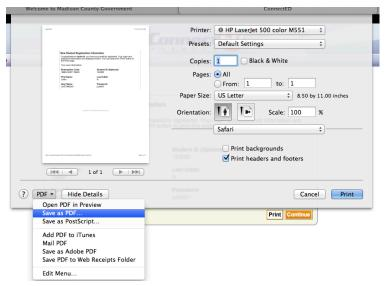
Students need to fill out all information...First Name - Student ID - Last Initial and click finish.



Students will be given their username and password.



Students need to click "print."



Please have the students "Save as PDF"

# **Setting Up Classes:**



